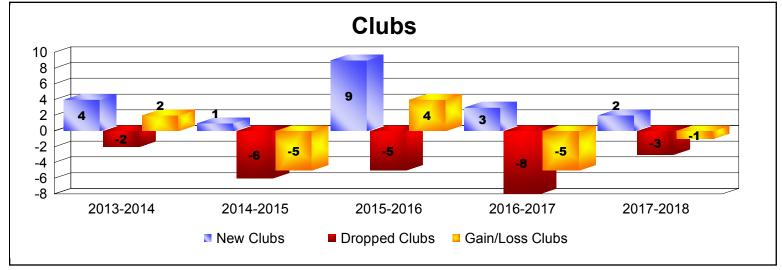
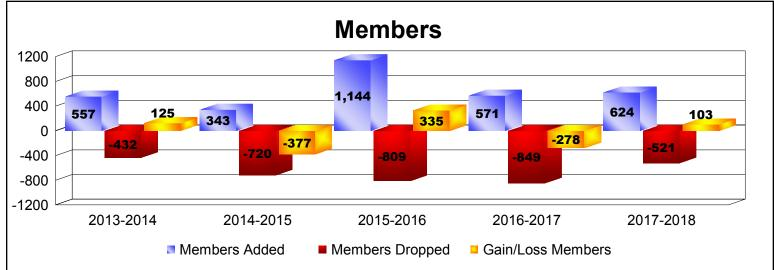
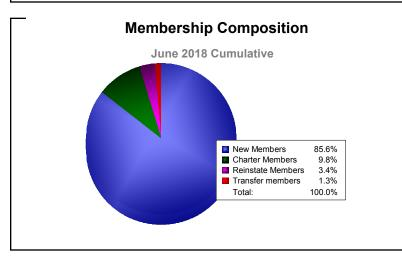
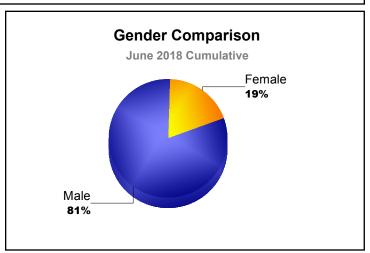
District 356 B As of June 2018 Cumulative

Year	New Clubs	Dropped Clubs	Gain/ Loss Clubs	New Members	Charter Members	Reinstate Members	Transfer Members	Total Member Added	Total Members Dropped	Gain/ Loss Members
2013-2014	4	-2	2	431	114	7	5	557	-432	125
2014-2015	1	-6	-5	292	39	11	1	343	-720	-377
2015-2016	9	-5	4	800	304	37	3	1144	-809	335
2016-2017	3	-8	-5	388	127	52	4	571	-849	-278
2017-2018	2	-3	-1	534	61	21	8	624	-521	103
Average	4	-5	-1	489	129	26	4	648	-666	-18









MBR0065 Page 1 of 1 8/27/2018 9:24:40AM